

COURSE OVERVIEW PE0085 Oil & Gas Field Operations

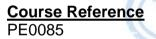
Gas Processing, Hydrates, Dehydration, Sweetening, NGL Recovery & Fractionation, Oil Production, Desalting, Stabilization, Storage Tanks, Mixers, Meter Proving, Cargo Calculations & Flow Measurement

Course Title

Oil & Gas Field Operations: Gas Processing, Sweetening. Dehydration. Hydrates. NGL Recovery & Fractionation, Oil Production, Desalting, Stabilization, Storage Tanks, Mixers, Meter Proving, Cargo Calculations & Flow Measurement

Course Date/Venue

February 25-29, 2024/Oryx Meeting Room, DoubleTree By Hilton Doha-Al Sadd, Doha, O CEUS Qatar (30 PDHs)



Course Duration/Credits

Five days/3.0 CEUs/30 PDHs

Course Description








This practical and highly-interactive course includes various practical sessions and exercises. Theory learnt will be applied using our state-ofthe-art simulators.

Oil or gas wells produce a mixture of hydrocarbon gas, condensate, or oil; water with dissolved minerals, usually including a large amount of salt; other cases. including nitrogen, carbon dioxide (CO₂), and possibly hydrogen sulphide (H₂S); and solids, including sand from the reservoir, dirt, scale and corrosion products from the tubing.

For the hydrocarbons (gas or liquid) to be sold, they must be separated from the water and solids, measured, sold and transported by pipeline, truck, rail, or ocean tanker to the user. Gas is usually restricted to pipeline transportation but can also be shipped in pressure vessels on ships, trucks, or railroad cars as compressed natural gas or converted to a liquid and sent as a liquefied natural gas (LNG). This course discusses the field processing required before oil and gas can be sold.











This course is designed to provide participants with a detailed and up-to-date overview of oil and gas field operations. It covers the properties of crude oil; crude assay; types and accessories of tanks; operation and inspection guidelines; corrosion and cathodic protection; tank gauging; tank mixers; meter proving and calculations; meter proving; meter factor and calculations; crude tank cleaning; and gas freeing and line pigging.

The course will also discuss the physical properties of gases; gas liquid separation; hydrates and water content of gas; hydrate inhibition and dehydration of gas; NGL recovery; short cycle units; low temperature separation; mechanical refrigeration; and turbo expander; gas sweetening; amine gas sweetening; MEA loading and corrosion; and amine reclaimer.

Course Objectives

Upon the successful completion of this course, each participant will be able to:-

- Apply and gain an in-depth knowledge on oil and gas field operations including gas processing, hydrates, dehydration, sweetening, NGL recovery & fractionation, oil production, desalting, stabilization, storage tanks, mixers, meter proving, cargo calculations, flow measurement and same safety aspects
- Discuss properties of crude oil, crude assay, types and accessories of tanks, operation and inspection guidelines, corrosion and cathodic protection and tank gauging
- Recognize tank mixers, meter proving and calculations, meter proving, meter factor and calculations
- Apply crude tank cleaning, gas freeing and line pigging
- Describe physical properties of gases, gas liquid separation, hydrates and water content of gas, hydrate inhibition and dehydration of gas
- Discuss NGL recovery, short cycle units, low temperature separation, mechanical refrigeration and turbo expander
- Differentiate between gas sweetening and amine gas sweetening and identify MEA loading and corrosion and amine reclaimer

Exclusive Smart Training Kit - H-STK[®]



Participants of this course will receive the exclusive "Haward Smart Training Kit" (H-STK[®]). The H-STK[®] consists of a comprehensive set of technical content which includes **electronic version** of the course materials conveniently saved in a **Tablet PC**.

Who Should Attend

This course is intended for those seeking a complete and detailed overview of the various operations that take place in the oil and gas fields. This includes managers, engineers, supervisors and other technical staff. Further, the course is very useful for new recruits and for those who just started to handle responsibilities related to oil and gas operations.



PE0085 - Page 2 of 9





Course Certificate(s)

Internationally recognized certificates will be issued to all participants of the course who completed a minimum of 80% of the total tuition hours.

Certificate Accreditations

Certificates are accredited by the following international accreditation organizations: -

ACCREDIT
 ACCREDIT
 PROVID

The International Accreditors for Continuing Education and Training (IACET - USA)

Haward Technology is an Authorized Training Provider by the International Accreditors for Continuing Education and Training (IACET), 2201 Cooperative Way, Suite 600, Herndon, VA 20171, USA. In obtaining this authority, Haward Technology has demonstrated that it complies with the **ANSI/IACET 2018-1 Standard** which is widely recognized as the standard of good practice internationally. As a result of our Authorized Provider membership status, Haward Technology is authorized to offer IACET CEUs for its programs that qualify under the **ANSI/IACET 2018-1 Standard**.

Haward Technology's courses meet the professional certification and continuing education requirements for participants seeking **Continuing Education Units** (CEUs) in accordance with the rules & regulations of the International Accreditors for Continuing Education & Training (IACET). IACET is an international authority that evaluates programs according to strict, research-based criteria and guidelines. The CEU is an internationally accepted uniform unit of measurement in qualified courses of continuing education.

Haward Technology Middle East will award **3.0 CEUs** (Continuing Education Units) or **30 PDHs** (Professional Development Hours) for participants who completed the total tuition hours of this program. One CEU is equivalent to ten Professional Development Hours (PDHs) or ten contact hours of the participation in and completion of Haward Technology programs. A permanent record of a participant's involvement and awarding of CEU will be maintained by Haward Technology. Haward Technology will provide a copy of the participant's CEU and PDH Transcript of Records upon request.

• *** * BAC

British Accreditation Council (BAC)

Haward Technology is accredited by the **British Accreditation Council** for **Independent Further and Higher Education** as an **International Centre**. BAC is the British accrediting body responsible for setting standards within independent further and higher education sector in the UK and overseas. As a BAC-accredited international centre, Haward Technology meets all of the international higher education criteria and standards set by BAC.

Course Fee

US\$ 6,000 per Delegate. This rate includes H-STK[®] (Haward Smart Training Kit), buffet lunch, coffee/tea on arrival, morning & afternoon of each day.



PE0085 - Page 3 of 9





Course Instructor(s)

This course will be conducted by the following instructor(s). However, we have the right to change the course instructor(s) prior to the course date and inform participants accordingly:



Mr. Karl Thanasis, PEng, MSc, MBA, BSc, is a Senior Engineer with over 30 years of practical experience within the Oil, Gas, Refinery and Petrochemical industries. His wide expertise includes Process Plant Optimization Technology & Continuous Improvement, Process Engineering Calculations, Process Plant Start Up & Commissioning, Applied Process Engineering Elements, Coke Cooler, Process Plant Start-up &

Commissioning, Process Plant Troubleshooting, Operations Abnormalities & Plant Upset, Process Equipment Applications & Troubleshooting, Process Plant Performance & Efficiency, Gas Sweetening & Sulphur Recovery, Distillation-Column Control & Troubleshooting, Oil Movement & Troubleshooting, Process Plant Operations & Control, Process Equipment Operation, Fired Heaters & Air Coolers Maintenance, Heat Exchangers, Pumps & Compressors, Crude Desalter, Pressure Vessels & Valves, Steam Trapping & Control, Pumps & Valve Maintenance & Troubleshooting, Turbomachinery, Mechanical Alignment, Rotating Equipments, Diesel Generators, Lubrication Technology, Bearing, Predictive & Preventive Maintenance, Root Cause Analysis, Boilers, Oil Field Operation, Production Operation, Plant Operation & Commissioning, Crude Oil De Salting Process, Gas Conditioning, NGL Recovery & NGL Fractionation, Flare System, Storage Tanks, Oil Recovery System and Chemical Injection.

Mr. Thanasis has acquired his thorough and practical experience as the **Project** Manager, Plant Manager, Area Manager - Equipment Construction, Construction Superintendent, Project Engineer and Design Engineer. His duties covered Plant Preliminary Design, Plant Operation, Write-up of Capital Proposal, Investment Approval, Bid Evaluation, Technical Contract Write-up, Construction and Sub-contractor Follow up, Lab Analysis, Sludge Drying and Management of Sludge Odor and Removal. He has worked in various companies worldwide in the USA, Germany, England and Greece.

Mr. Thanasis is a **Registered Professional Engineer** in the **USA** and **Greece** and has a **Master** and **Bachelor** degrees in **Mechanical Engineering** with **Honours** from the **Purdue University** and **SIU** in **USA** respectively as well as an **MBA** from the **University of Phoenix** in **USA**. Further, he is a **Certified Internal Verifier/Trainer/Assessor** by the **Institute of Leadership & Management (ILM)** and a **Certified Instructor/Trainer**.

Accommodation

Accommodation is not included in the course fees. However, any accommodation required can be arranged at the time of booking.



PE0085 - Page 4 of 9





Training Methodology

All our Courses are including Hands-on Practical Sessions using equipment, State-of-the-Art Simulators, Drawings, Case Studies, Videos and Exercises. The courses include the following training methodologies as a percentage of the total tuition hours:-

- 30% Lectures
- 20% Practical Workshops & Work Presentations
- 30% Hands-on Practical Exercises & Case Studies
- 20% Simulators (Hardware & Software) & Videos

In an unlikely event, the course instructor may modify the above training methodology before or during the course for technical reasons.

Course Program

The following program is planned for this course. However, the course instructor(s) may modify this program before or during the course for technical reasons with no prior notice to participants. Nevertheless, the course objectives will always be met:

Day 1:	Sunday, 25 th of February 2024
0730 – 0800	Registration & Coffee
0800 - 0815	Welcome & Introduction
0815 - 0830	PRE-TEST
0830 - 0900	Oil Production, Recovery, Dehydration & Desalting
0900 - 0930	Properties of Crude Oil
0930 - 0945	Break
0945 - 1030	Crude Assay
1030 - 1130	Types of Tanks
1130 – 1230	Accessories of Tanks
1230 - 1245	Break
1245 - 1315	Operation & Inspection Guidelines
1315 – 1345	Corrosion & Cathodic Protection
1345 - 1420	Tank Gauging
1420 - 1430	Recap
1430	Lunch & End of Day One

Day 2:	Monday, 26 th of February 2024
0730 - 0810	Tank Mixers
0810 - 0850	Meter Proving & Calculations
0850 - 0930	Meter Proving
0930 - 0945	Break
0945 - 1130	Meter Factor & Calculations
1130 – 1230	Crude Tank Cleaning
1230 – 1245	Break
1245 – 1315	Gas Freeing & Line Pigging
1315 – 1345	Gas Freeing & Pigging
1345 – 1400	Case Study
1400 – 1420	DVD, Question & Answer
1420 - 1430	Recap
1430	Lunch & End of Day Two
	PE0085 - Page 5 of 9







Day 3:	Tuesday, 27 th of February 2024
0730 - 0810	Physical Properties of Gases
0810 - 0930	Gas Liquid Separation
0930 - 0945	Break
0945 - 1030	Exercise
1030 - 1130	Hydrates & Water Content of Gas
1130 – 1230	Hydrate Inhibition
1230 – 1245	Break
1245 - 1315	Dehydration of Gas
1315 – 1330	Exercise
1330 - 1420	Question & Answer, DVD
1420 - 1430	Recap
1430	Lunch & End of Day Three

Wednesday, 28th of February 2024

Day 4.	Wednesday, 20 Of repluary 2024
0730 - 0830	NGL Recovery
0830 - 0900	Short Cycle Units
0900 - 0930	Low Temperature Separation
0930 - 0945	Break
0945 – 1100	Low Temperature Separation (cont'd)
1100 – 1230	Mechanical Refrigeration
1230 – 1245	Break
1245 – 1330	Turbo Expander
1330 - 1420	Question & Answer, DVD
1420 - 1430	Recap
1430	Lunch & End of Day Four

Day 5:	Thursday, 29 th of February 2024
0730 - 0830	Gas Sweetening
0830 - 0930	Amine Gas Sweetening
0930 - 0945	Break
0945 - 1145	MEA Loading & Corrosion
1145 – 1230	Amine Reclaimer
1230 – 1245	Break
1245 – 1300	Question & Answer
1300 - 1345	DVD
1345 – 1400	Course Conclusion
1400 - 1415	POST-TEST
1415 – 1430	Presentation of Course Certificates
1430	Lunch & End of Course



PE0085 - Page 6 of 9





Simulator (Hands-on Practical Sessions)

Practical sessions will be organized during the course for delegates to practice the theory learnt. Delegates will be provided with an opportunity to carryout various exercises using our state-of-the-art simulators "Gas Ultrasonic Meter Sizing Tool", "Liquid Turbine Meter and Control Valve Sizing Tool", "Liquid Ultrasonic Meter Sizing Tool" and "Orifice Flow Calculator" simulator "Centrifugal Pumps and Troubleshooting Guide 3.0", "SIM 3300 Centrifugal Compressor", "CBT on Compressors" and "ASPEN HYSYS" simulator.

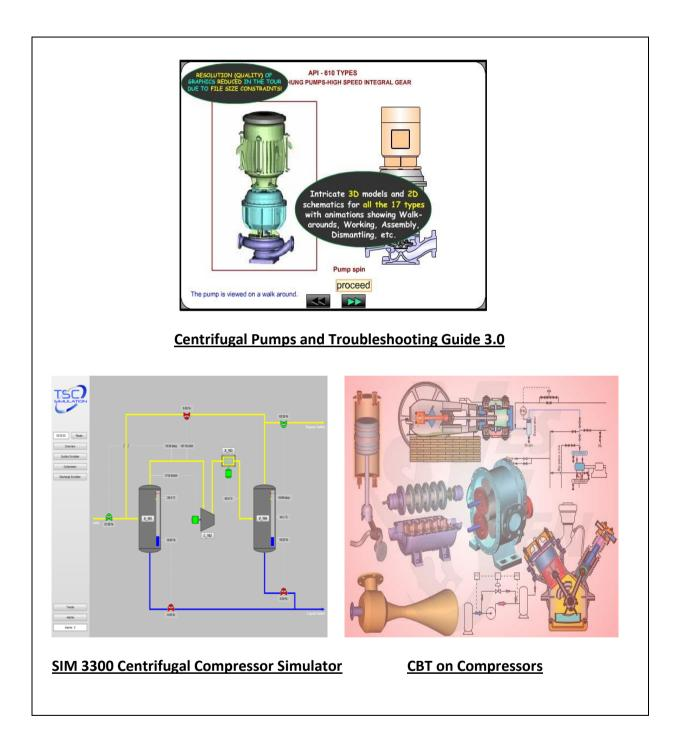
e Product Literature Help	File Product Literature Print Help
Process Specifications Project Title/Tag Unit System US Customany US Customany	Turbine Meter Selection Valve Selection
Title/Tag Unit System US Customary Minimum Maximum Gas Flow Velocity (It/s) 3 80	- Process Conditions Fluid Specific Gravity / Density Viscosity
Composition Gas Composition Amarilo	Project Title / Tag Fluid List Baroline 0.72 Specific Gravity • 1.1 Centistoke
Base Conditions Is pressure gage or absolute? Pressure O psi G Gage Atmospheric Pressure:	Minimum Ocerating Maximum Units
Temperature 60 DegF C Absolute 14.73 psi V	Minimum Operating Maximum Units Flow Rate 200 400 600 Galons V Per Minute V
Process Flow Conditions If Max Rowate has not been provided, set Max rate same as Operating Rowate and use Operating P and T. If Min Flowate has not been provided, default to 10% of Max/Operating Rowate and use Max/Operating P and T.	Temperature 20 50 100 0 1F C 1C
Minimum Operating Maximum Units	
Flowrate 75.000.000 150.000.000 SCF per day	Pressure 60 100 PSI 💌
Temperature 50 120 120 DegF Pressure 500 1100 1100 xi	Meter Selection
Pressure 500 1100 1100 psi Max/Min Flow Conditions	Tutzine C Series 1200
Maximum Flow occurs at Min Pressure Max Temperature Maximum velocity may occur at the highest or lowest Destruction conditions. Property into activity ac	Meter C Series 1500
Minimum Flow occurs at Max Pressure Vimin Temperature And Repeated and Repeated without and R	
Flowrate SCFD Pressure (psi) Temperature (DegF)	
Max Flow Condition 150,000,000 500 120 Operating Flow Condition 150,000,000 1100 120	
Min Flow Condition 75,000,000 1100 50	Select a Series 1200 or Series 1500 Turbine Meter.
Back. Next Exit	
Tool Simulator	<u>Control Valve Sizing Tool</u> <u>Simulator</u>
Tool Simulator Daniel Liquid Ultrasonic Sizing Tool (4-Path) X Product Ubrature Report	
Daniel Liquid Ultrasonic Sizing Tool (4-Path)	Simulator
Daniel Liquid Ultrasonic Sizing Tool (4-Path)	Simulator Daniel Orifice Flow Calculator File About Specific Gravity
Daniel Liquid Ultrasonic Sizing Tool (4-Path) Product Ubrahure Report Heb Process Conditions Plaid Specific Gravity / Density Viscosity	Simulator Daniel Orifice Flow Calculator File About Measurement Orifice
Daniel Liquid Ultrasonic Sizing Tool (4-Path) Product Ukrabure Report Heb Process Conditions Plaid Project Tale / Tag Plaid List Seasting 300 (kg/cubic meter 11 Centratule •	Simulator Dentel Orifice Flow Calculator File About Specific Gravity Flowing Flowing Cuse Entered Base Specific Gravity Cuse Entered Base Specific Gravity Cuse Entered Base Specific Gravity Cuse Entered Specific Gravity
Daniel Liquid Ultrasonic Sizing Tool (4-Path) Image: Conditional Specific Gravity / Density Project Tife / Tag Fluid List Project Tife / Tag Fluid List Operating Maximum Units	Simulator Panel Orifice Flow Calculator File About Specific Gravity Gravity Calculated (from density) Density Calculated (from density) Calculated (
Daniel Liquid Ultrasonic Sizing Tool (4-Path) Image: Conditional Specific Gravity / Density Project Tifle / Tag Fluid List Project Tifle / Tag Fluid List Bow Rate 200 Operating Maximum Units Specific Gravity Flow Rate 200 If on the set of the set	Simulator
Name Liquid Ultrasonic Sizing Tool (4-Path) Product Merature Report Product Merature Report Heid Specific Gravity/ Density Viscost Darditions 111 Product Tride / Tag Ruid List Brow Rate 200 Operating Maximum Units Per Hour Temperature 20 Bool 100 Pressure 60	Simulator Deniel Orifice Flow Calculator Fle About Specific Gravity Plowing Calculated (from density) Density Density Calculated (from ASME Table Pipe Flow Type Flow
Namiel Liquid Ultrasonic Sizing Tool (4-Parth) Image: Conditional Specific Gravity / Density Viscosity Project Tale / Tag Flaid Specific Gravity / Density Viscosity Project Tale / Tag Flaid Ist Specific Gravity / Density Viscosity Project Tale / Tag Flaid Ist Specific Gravity / Density Viscosity Project Tale / Tag Flaid Ist Specific Gravity / Density Viscosity Prove Tale / Tag Flaid Ist Specific Gravity Density Prove Tale / Tag Flaid Ist Specific Gravity Viscosity Prove Tale / Tag Flaid Ist Specific Gravity Density Prove Tale / Tag Flaid Ist Specific Gravity Particle Ist Prove Tale / Tag Galo 100 Ist Prove Tale / Tag Galo 100 Ist Prove Tale / Tag Galo 100 Ist	Simulator Paniel Orifice Flow Calculator Fle About Fle About Flexing © User Entered Specific Gravity © Calculated (from density) © Specific Gravity © Density © Calculated (from density) © Specific Gravity © Density © Calculated (from density) © Specific Gravity © Density © Calculated (from ASME Table [b/cubic foot] Pripe Nominal 2] Inches Pipe D 2067" Sch 40, STD, Sch 405]
Daniel Liquid Ultrasonic Sizing Tool (4-Path) Image: Conditions Product Ukrasonic Report Project Tele / Tag Ruid Litt Basisting Specific Gire-By / Density Vaccedy Project Tele / Tag Ruid Litt Specific Gire-By / Density Vaccedy Project Tele / Tag Ruid Litt Specific Gire-By / Density Vaccedy Project Tele / Tag Ruid Litt Specific Gire-By / Density Vaccedy Flow Rale 200 Gending Mainum Units Flow Rale 200 600 Toto Per Prosesure 60 Toto IsPa Image: Construction of the set	Simulator Plantel Orffice Flow Calculator Fle About Fle About Fle About Fle About Flewing Classifier Gravity Classifier Gravity Classifier Gravity Classifier Gravity Classifier Gravity Flowing Classifier Gravity Flow Type Flow Flow Flew Flow Flew Flow Flew Flew
Namiel Liquid Ultrasonic Sizing Tool (4-Parth) Image: Conditional Specific Gravity / Density Viscosity Project Tale / Tag Flaid Specific Gravity / Density Viscosity Project Tale / Tag Flaid Ist Specific Gravity / Density Viscosity Project Tale / Tag Flaid Ist Specific Gravity / Density Viscosity Project Tale / Tag Flaid Ist Specific Gravity / Density Viscosity Prove Tale / Tag Flaid Ist Specific Gravity Density Prove Tale / Tag Flaid Ist Specific Gravity Viscosity Prove Tale / Tag Flaid Ist Specific Gravity Density Prove Tale / Tag Flaid Ist Specific Gravity Particle Ist Prove Tale / Tag Galo 100 Ist Prove Tale / Tag Galo 100 Ist Prove Tale / Tag Galo 100 Ist	Simulator Ple About Ple About Ple Abo
Named Lisquid Ultrasonic Sizing Tool (4-Parth) Image: Conditions Product Denature Report Help Project Title / Tag Flaid Specific Gravity / Denaty Viscosity Project Title / Tag Flaid Project Title / Tag Flaid Project Title / Tag Flaid Prove Title / Tag Flaid Ital Prove Title / Tag Flaid Ital <	Simulator Plantel Orifice Flow Calculator Fla About Fla About Fla About Fla About Fla About Flawing Glassing Flaw Flaw Flaw
Daniel Liquid Ultrasonic Sizing Tool (4-Path) Image: Constraint of the product Userature Report Help Product Userature Report Help Product Userature Report Help Project Tifle / Tag Piad List Prove Tifle / Tag Piad List Prove Tifle / Tag Piad List Prove Tifle / Tag Piad List Plow Rate 200 400 600 100 100 Provestage 60 100 100 Pressure 60 100 160 Pressure 60 100 160 Cation Steel Body and Planges (45°C to 150°C) 150 ANISI / PN 20	Simulator
Named Lisquid Ultrasonic Sizing Tool (4-Parth) Image: Conditions Product Denature Report Help Project Title / Tag Flaid Specific Gravity / Denaty Viscosity Project Title / Tag Flaid Project Title / Tag Flaid Project Title / Tag Flaid Prove Title / Tag Flaid Ital Prove Title / Tag Flaid Ital <	Simulator
Named Lisquid Ultrasonic Sizing Tool (4-Parth) Image: Conditions Product Denature Report Help Project Title / Tag Flaid Specific Gravity / Denaty Viscosity Project Title / Tag Flaid Project Title / Tag Flaid Project Title / Tag Flaid Prove Title / Tag Flaid Ital Prove Title / Tag Flaid Ital <	Section Gravity Planted Office Flow Calculator Fle About Specific Gravity Density Differential Pressure Differential Pressure Differential Pressure Differential Pressure Differential Pressure Differential Pressure Differential Pressure Differential Pressure Density De
Namiel Liquid Ultrasonic Sizing Tool (4-Parth) Image: Conditions Product Ubradure Report Heb Project Tifle / Tag Flaid Specific Gravity / Density Viscosity Project Tifle / Tag Flaid Litt Statement Image: Conditions Image: Conditions Project Tifle / Tag Flaid Litt Statement Specific Gravity / Density Viscosity Provest Tifle / Tag Flaid Litt Statement Specific Gravity / Density Viscosity Flow Flate 200 400 500 Outbounders Per Hour Image: Condition Specific Gravity / Density Flow Flate 201 60 100 'F * 'C Per Hour Image: Condition Specific Gravity / Density Meters Selection ANSI Data Refine Transducer Image: Condition Specific Gravity / Density Flow Condition Specific Gravity / Density Image: Condition Specific Gravity / Density Image: Condition Specific Gravity Image: Condition Specific Gravity / Density Image: Condition Specific Gravity Image: Condition Specific Gravit	Simulator
Daniel Liquid Ultrasonic Sizing Tool (4-Parth) Image: Conditions Product Userature Report Heb Project Trife / Tag Ruid Litt Bisteric 300 [regloable meter v] 1.1 Centrative v Prover Trife / Tag Ruid Litt Bisteric 300 [regloable meter v] 1.1 Centrative v Prover Rade 200 400 600 Daio Meters Per Hour v Prover Rade 20 400 600 Daio Meters Per Hour v Prover Rade 20 600 100 r r r Pressure 80 100 r r r r Maximum ANSI Duss Bisteric Tamoducer v r Notacid Meter Linearity Flow Direction Resided ANSI Duss Bisteric 90 130 [r r Flow Direction v Nominal Line Size Schedule 40 Schedule 40 Schedule 40 Schedule 40 schedule 40	Second Control
Daniel Liquid Ultrasonic Sizing Tool (4-Parth) Image: Conditions Product Userature Report Heb Project Trife / Tag Ruid Litt Bisteric 300 [regloable meter v] 1.1 Centrative v Prover Trife / Tag Ruid Litt Bisteric 300 [regloable meter v] 1.1 Centrative v Prover Rade 200 400 600 Daio Meters Per Hour v Prover Rade 20 400 600 Daio Meters Per Hour v Prover Rade 20 600 100 r r r Pressure 80 100 r r r r Maximum ANSI Duss Bisteric Tamoducer v r Notacid Meter Linearity Flow Direction Resided ANSI Duss Bisteric 90 130 [r r Flow Direction v Nominal Line Size Schedule 40 Schedule 40 Schedule 40 Schedule 40 schedule 40	Second Control



PE0085 - Page 7 of 9





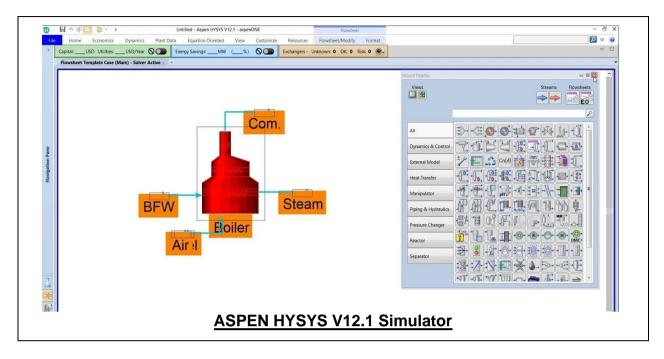




PE0085 - Page 8 of 9







Course Coordinator

Jaryl Castillo, Tel: +974 4423 1327, Email: jaryl@haward.org



PE0085 - Page 9 of 9

