

COURSE OVERVIEW PE0114 Process Plant Troubleshooting & Engineering Problem Solving

Course Title

Process Plant Troubleshooting & Engineering

(30 PDHs)

Problem Solving

Course Reference

PE0114

Course Duration/Credits

Five days/3.0 CEUs/30 PDHs

Course Date/Venue

Session(s)	Date	Venue
1	April 21-25, 2024	Oryx Meeting Room, Doubletree By Hilton Doha-Al
		Sadd, Doha, Qatar
2	July 07-11, 2024	The Kooh Al Noor Meeting Room, The H Dubai Hotel,
		Sheikh Zayed Rd - Trade Centre, Dubai, UAE
3	November 03-07, 2024	Kizkulesi, Crown Plaza Istanbul Asia Hotels &
		Convention Center, Istanbul, Turkey

Course Description







Modern industrial processes are large, complex and have a high degree of interaction between both dependent and independent variables. This makes problem solving difficult and leads to the "disappearing problem" syndrome. Problems often disappear without being solved only to reappear again. This course deals with a unique approach of combining cause and effect problem solving thinking with formulation of theoretically correct working hypotheses to provide rapid and effective problem-solving techniques for the process industry.



Problem Solving in the process industry is often characterized by either inference based on cause-andrelationships highly effect or involved theoretical approaches. Neither of these approaches is satisfactory in a modern manufacturing environment. The cause/effect inference approach while being expedient often results in solutions that do not eliminate the problem, but in fact make the problem worse. The more sophisticated highly theoretical approach is rarely expedient enough to satisfy time constraints in a production facility. Thus, one of the most frequent industry requests to the academic world is "give us people that can solve problems".



















This course presents an approach that emphasizes the classical problem-solving approach (defining the sequence of events) with the addition of the steps of formulating a theoretically correct working hypothesis, providing a means to test the hypothesis, and providing a foolproof means to eliminate the problem. The initial part of the course focuses on defining the problem that must be solved and obtaining the location, time and quantity-based specifications of the problem. The initial part of the course is suitable for all engineering disciplines as well as non-engineers.

The second part of the course deals with the utilization of chemical engineering fundamentals to develop a technically correct working hypothesis that is the key to successful problem solving. The primary emphasis is on pragmatic calculation techniques that are theoretically correct. These techniques have been developed by the course Instructor in 30+ years of industrial experience. Using these techniques, theoretically correct working hypotheses can be developed in an expedient fashion.

The course includes both sample problems as well as problem working sessions to allow the participants to develop confidence with the approach.

The attendees are encouraged to bring real problems that they are working to use in discussions on the last day of the course. These problems should be of a nonconfidential nature that can be discussed without violation of any confidentiality restrictions.

Course Objectives

Upon the successful completion of this course, each participant will be able to:-

- Apply and gain an in-depth knowledge on process plant troubleshooting and engineering problem solving
- Enumerate the components of plant problem solving as well as the various troubleshooting techniques on engineering problem solving by familiarizing the potential sources
- Specify the limitations to plant problem solving through sources of historical data and explain the daily monitoring system guidelines by setting trigger points
- Apply the methods of risk analysis particularly HAZOP and MSDS in process plant troubleshooting and practice the process of engineering problem solving through sample problems in troubleshooting
- Discuss the scope of applied economics including other valuation forms & methods, and review the guidelines for problem solving temperature, pressure, and level
- Employ the simplified approach in solving compressor problems, distillation, plates & tray stability, discuss clearly the elements of measurements & verifications and carryout sample exercise on kinetics, flow, mechanical and designs
- Recognize the attributes of equivalent piping lengths, commercial correlations and fluids by means of practical exercises
- Discuss the importance of two-phase flow including its attributes and applications and analyze the characteristics of controllers, feedback, feedforward and cascade controls used in process control

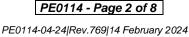






















- Recognize process control and optimization, process analyzers, distillation multiple control, volume control, condenser control and control project drawback
- Employ heat transfer and various troubleshooting techniques and applications used in process plant
- Implement the procedures on distillation column packing and identify the different forms of hazards to equip them with the QRA procedures and demonstration
- Carryout proper methodology of MSDS and discuss if the needed information is good enough or incomplete

Exclusive Smart Training Kit - H-STK®



Participants of this course will receive the exclusive "Haward Smart Training Kit" (H-STK®). The H-STK® consists of a comprehensive set of technical content which includes **electronic version** of the course materials conveniently saved in a **Tablet PC**.

Who Should Attend

This course provides a complete and up-to-date overview of the process plant troubleshooting techniques and procedures used to solve engineering problems. Process engineers, plant managers, team leaders, section heads, plant supervisors and other technical staff will definitely benefit from the engineering problem solving approach of the course.

Training Methodology

All our Courses are including **Hands-on Practical Sessions** using equipment, State-of-the-Art Simulators, Drawings, Case Studies, Videos and Exercises. The courses include the following training methodologies as a percentage of the total tuition hours: -

30% Lectures

20% Practical Workshops & Work Presentations

30% Hands-on Practical Exercises & Case Studies

20% Simulators (Hardware & Software) & Videos

In an unlikely event, the course instructor may modify the above training methodology before or during the course for technical reasons.

Course Fee

Doha	US\$ 6,000 per Delegate. This rate includes H-STK® (Haward Smart Training Kit), buffet lunch, coffee/tea on arrival, morning & afternoon of each day.
Dubai	US\$ 5,500 per Delegate + VAT. This rate includes H-STK® (Haward
	Smart Training Kit), buffet lunch, coffee/tea on arrival, morning & afternoon of each day.
Istanbul	US\$ 6,000 per Delegate + VAT . This rate includes Participants Pack (Folder, Manual, Hand-outs, etc.), buffet lunch, coffee/tea on
	arrival, morning & afternoon of each day.





















Course Certificate(s)

Internationally recognized certificates will be issued to all participants of the course who completed a minimum of 80% of the total tuition hours.

Certificate Accreditations

Certificates are accredited by the following international accreditation organizations: -

The International Accreditors for Continuing Education and Training (IACET - USA)

Haward Technology is an Authorized Training Provider by the International Accreditors for Continuing Education and Training (IACET), 2201 Cooperative Way, Suite 600, Herndon, VA 20171, USA. In obtaining this authority, Haward Technology has demonstrated that it complies with the ANSI/IACET 2018-1 Standard which is widely recognized as the standard of good practice internationally. As a result of our Authorized Provider membership status, Haward Technology is authorized to offer IACET CEUs for its programs that qualify under the ANSI/IACET 2018-1 Standard.

Haward Technology's courses meet the professional certification and continuing education requirements for participants seeking Continuing Education Units (CEUs) in accordance with the rules & regulations of the International Accreditors for Continuing Education & Training (IACET). IACET is an international authority that evaluates programs according to strict, research-based criteria and guidelines. The CEU is an internationally accepted uniform unit of measurement in qualified courses of continuing education.

Haward Technology Middle East will award 3.0 CEUs (Continuing Education Units) or 30 PDHs (Professional Development Hours) for participants who completed the total tuition hours of this program. One CEU is equivalent to ten Professional Development Hours (PDHs) or ten contact hours of the participation in and completion of Haward Technology programs. A permanent record of a participant's involvement and awarding of CEU will be maintained by Haward Technology. Haward Technology will provide a copy of the participant's CEU and PDH Transcript of Records upon request.



Haward Technology is accredited by the British Accreditation Council for Independent Further and Higher Education as an International Centre. BAC is the British accrediting body responsible for setting standards within independent further and higher education sector in the UK and overseas. As a BAC-accredited international centre, Haward Technology meets all of the international higher education criteria and standards set by BAC.

Accommodation


Accommodation is not included in the course fees. However, any accommodation required can be arranged at the time of booking.

















Course Instructor(s)

This course will be conducted by the following instructor(s). However, we have the right to change the course instructor(s) prior to the course date and inform participants accordingly:



Mr. Henry Beer is a Senior Process Engineer with over 35 years of indepth industrial experience within the Petrochemical, Oil & Gas industries specializing in Hydrocarbon Process Equipment, DOX Unit Operation & Troubleshooting, Polyethylene & Polypropylene Processing, Oil Movement Storage & Troubleshooting, Power Plant Chemistry, Fuel Quality Monitoring System Fundamentals, Liquid Bulk Cargo Handling, Oil Refinery Cost Management, Flare & Blowdown

Operation, Pressure Relief Systems Maintenance & Troubleshooting, Refinery SRU, Tail Gas Treating, Sour Water & Amine Recovery Units, Propylene Compressor and Turbine, Clean Fuel Technology & Standards, Principles of Operations Planning, Heat Exchangers & Fired Heaters Operation & Troubleshooting, Plastic Extrusion Technology Operation & Troubleshooting, Chemical Engineering for Non-Chemical Engineers, **Process Plant** Troubleshooting, Process Plant Optimization Technology, Engineering Problem Solving, Process **Plant** Performance & Efficiency, Process Plant Start-up & Shutdown, Process Plant Commissioning, Process Plant Turn-around & Shutdown, Pumps & Compressors Troubleshooting, Fired Heaters & Air Coolers Maintenance, Pressure Vessels & Valves Repair, Polymers, Plastics, Polyolefin & Catalysts, Polymerization, Thermal Analysis Techniques, Rheology, Thermoplastics, Thermosets, Coating Systems and Fibre Reinforced Polymer Matrix Composites. Further, he is also well-versed in Water Hydraulic Modelling, Efficient Shutdowns, Turnaround & Outages, Pump Selection and Installation, Operation and Maintenance of Pumps, Demand & Supply Management, Catalyst Manufacturing Techniques, Fuel Systems Management, Aviation Fuel, Diesel, Jet Fuel, Petrol and IP Octane, Cetane Control and related Logistics, Road, Rail and Pipeline Distribution, Process Design and Optimisation, Boiler Feed Water Preparation, Sedimentation, Hot Lime Water Softening Processes, Desalination Processes, Reverse Osmosis, Molecular Sieves, activated Sludge Aerobic/Anaerobic, Sludge Removal and Incineration Process Control, Domestic Sewage Plants Optimisation, Process Cooling Water System, High Pressure and Low Pressure Tank Farm Management, Hydrocarbon and Chemical products and GTL (Gas to Liquids).

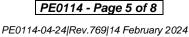
During his career life, Mr. Beer holds significant key positions such as the **Director**, **Global Commissioning Manager**, **Process Engineering Manager**, **Senior Business Analyst**, **Process Engineer**, **Chemical Engineer**, **Senior Technician**, **Technical Sales Engineer**, **Entrepreneur**, **Financial Consultant**, **Business Analyst**, **Business Financial Planner** and **Independent Financial Planner** to various international companies such as the **Sasol**, **SASOLChem**, **TAG Solvents**, **Virgin Solvent Products**, **SARS & SAPIA** (**South African Petroleum Industry Association**) and **RFS Financial Services** (**Pty) Ltd**.





















Course Program

The following program is planned for this course. However, the course instructor(s) may modify this program before or during the course for technical reasons with no prior notice to participants. Nevertheless, the course objectives will always be met:

Day 1

Duy 1	
0730 - 0800	Registration & Coffee
0800 - 0815	Welcome & Introduction
0815 - 0830	PRE-TEST
0830 - 0845	Troubleshooting
0845 - 0900	Definition, Potential Sources
0900 - 0915	Engineering Problem Solving
0915 - 0930	Course Approach
0930 - 0945	Break
0945 - 1015	Components of Plant Problem Solving
1015 - 1045	Limitations to Plant Problem Solving
1045 - 1115	Sources of Historical Data
1115 – 1145	Daily Monitoring System Guidelines
1145 – 1215	Setting Trigger Points
1215 – 1230	Break
1230 - 1300	Disciplined Learned Problem-Solving Approach
1300 - 1330	Step 1 to Step 6 - Considerations
1330 - 1400	Risk Analysis - HAZOP - MSDS
1400 - 1420	Troubleshooting Manual: Sample Problems
1420 – 1430	Recap
1430	Lunch & End of Day One

Dav 2

0730 - 0815	Applied Economics
0815 - 0900	Valuation Principles & Methods
0900 - 0930	Other Valuation Principle & Methods
0930 - 0945	Break
0945 - 1030	Compressor - Compressor Problems - Simplified Approach
1030 - 1130	Distillation, Plates, Tray Stability
1130 - 1215	Guidelines for Problem Solving Temperature, Pressure, Level
1215 – 1230	Break
1230 - 1330	Measurements, Verification
1330 - 1420	Sample Exercise Kinetics, Flow, Mechanical, Design
1420 - 1430	Recap
1430	Lunch & End of Day Two

Day 3

0730 - 0745	Fluid Overview - Basic Principles
0745 - 0800	Fluid Overview – Head Definition
0800 - 0830	Equivalent Piping Lengths
0830 - 0900	Commercial Correlations
0900 - 0915	Practical Exercises
0915 - 0930	Break























0930 - 1000	Two Phase Flow/Theory & Applications
1000 - 1015	Practical Exercises
1015 - 1045	Process Control - Introduction; PID
1045 - 1115	Controllers, Feedback, Feedforward & Cascade Controls
1115 – 1145	Advanced Control; Multi-loop
1145 – 1200	Break
1200 - 1230	Controllers; Process Control & Optimization
1230 - 1300	On Line Optimization; Process Analysers
1300 - 1330	Distillation Multiple Control; Volume Control
1330 - 1400	Condenser Control, Practical Considerations, Advanced
1400 – 1420	Control Project Drawback
1420 – 1430	Recap
1430	Lunch & End of Day Three

Day 4

0730 - 0930	Heat Transfer Overview
0930 - 0945	Break
0945 - 1115	Troubleshooting Techniques/Applications
1115 – 1145	Practical Exercises
1145 – 1200	Break
1200 - 1400	Distillation Column Packing
1400 – 1420	Practical Exercises
1420 – 1430	Recap
1430	Lunch & End of Day Four

Day 5

Day 0	
0730 - 0815	Hazards
0815 - 0900	Demonstration
0900 - 0945	QRA
0000 0010	"Ishikawa" Diagrams • Exercises
0945 - 1000	Break
1000 - 1045	MSDS
1045 - 1130	Needed Information, Is it Good Enough?
1130 – 1215	Incomplete?
1215 – 1230	Break
1230 – 1300	Accidents
1300 - 1330	FLIXBOROUGH ACCIDENT
1330 – 1345	Lessons learned, General Information
1345 – 1400	Course Conclusion
1400 – 1415	POST-TEST
1415 – 1430	Presentation of Course Certificates
1430	Lunch & End of Course











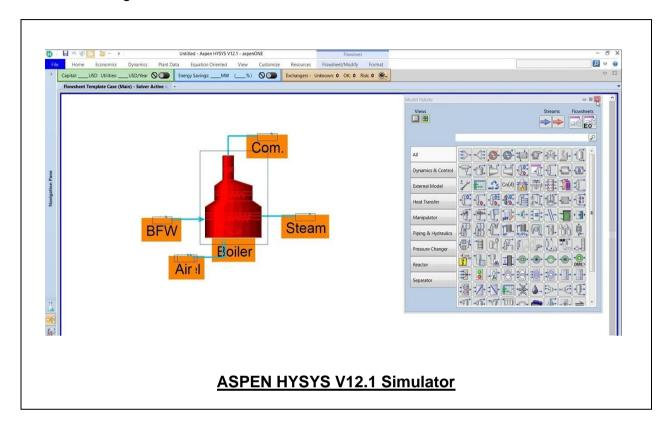






Simulator (Hands-on Practical Sessions)

Practical sessions will be organized during the course for delegates to practice the theory learnt. Delegates will be provided with an opportunity to carryout various exercises using the "ASPEN HYSYS" simulator.



Course Coordinator

Jaryl Castillo, Tel: +974 4423 1327, Email: jaryl@haward.org



