

COURSE OVERVIEW ME0615 Fundamentals of Pump and Compressor Systems

Course Title

Fundamentals of Pump and Compressor Systems

Course Date/Venue

Session 1: January 21-25, 2024/Boardroom 1, Elite Byblos Hotel Al Barsha, Sheikh Zayed Road, Dubai, UAE

Session 2: February 04-08, 2024/Boardroom 1, Elite Byblos Hotel Al Barsha, Sheikh Zayed Road, Dubai, UAE

(30 PDHs)

Course Reference

ME0615

Course Duration/Credits

Five days/3.0 CEUs/30 PDHs

Course Description



This practical and highly-interactive course includes various practical sessions and exercises. Theory learnt will be applied using our state-of-the-art simulators.

Pumps and compressors are used extensively in the process industries. There are many types with widely varying configurations and applications. They represent a significant part of the capital and operating costs of most plants, and optimizing their selection, operation and maintenance are therefore, of major economic importance.

The course deals with efficiencies, operating characteristics, reliability, maintenance and troubleshooting implications of pumps and compressors.

The course will cover the operating principles of pumps and compressors, specifications, thermodynamics, effects of efficiency on operating costs, energy usage, and effect on plant costs, materials of construction, selection, troubleshooting and maintenance.

The course will also cover plant run-length extension surveys, organizing for successful turnarounds and on-going reliability improvement, and preventive vs. predictive maintenance strategy decisions.

























The course will provide the participant with a basic as well as advanced pump and compressor technology knowledge, inventory required to successfully select, apply, operate, troubleshoot and maintain pumps and compressors.

At the end of this course, participants will have gained a thorough understanding of the various types of pumps and compressors available to most industrial users, including sizing and application criteria, maintainability, reliability, vulnerability and troubleshooting issues. Participants will learn simple techniques and short-cut methods of machinery sizing and selection. This replaces tedious hand or other methods of calculation and will serve as a fast way to arrive at sensitivity or influence of parameter changes on equipment performance.

Course Objectives

Upon the successful completion of this course, each participant will be able to:-

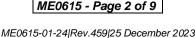
- Apply systematic techniques in the operation, maintenance and troubleshooting of pumps and compressors
- Discuss the concepts of pump types and terminology and introduce the theory and operating characteristics of centrifugal pumps
- Identify the common types of compressors and the ranges of application and limitation and have an overview of centrifugal compressors including its type and function
- · Recognize the principles of equipment failure patterns including its type and review the common factors of why equipment fails
- Differentiate between the different aspects of machinery corrosion and to make the correct selection of material for a given application
- Determine the basic approaches to machinery troubleshooting and troubleshoot most possible faults and failures of pumps and compressors and discover the various approaches to be considered in applying corrective actions
- Employ the principles of dry gas, packing and mechanical seals and recognize their components and functions
- Develop a good background on seal support systems including its selection strategies and other applications and explain the features of dry gas seal for centrifugal gas compressor
- Analyze and troubleshoot mechanical seal failure and identify the various maintenance & repair methods used
- Discuss the basic concept of bearing care & maintenance, bearing classification and lubrication management
- Identify the various types of couplings and recognize their purpose & function and list-down the different alignment methods used
- Recognize and implement the various preventive and predictive maintenance techniques and strategies used for pumps & compressors



















Exclusive Smart Training Kit - H-STK®



Participants of this course will receive the exclusive "Haward Smart Training Kit" (H-STK®). The H-STK® consists of a comprehensive set of technical content which includes electronic version of the course materials, sample video clips of the instructor's actual lectures & practical sessions during the course conveniently saved in a Tablet PC.

Who Should Attend

This course provides an overview of all significant aspects and considerations of pumps and compressors for those who are involved in the operation, maintenance and troubleshooting of such equipment. This includes rotating equipment and machinery engineers, plant and maintenance engineers and other technical staff involved in turbomachinery management, operation and maintenance. Further, it is suitable for operations, process and process unit contact, mechanical and project engineers.

Training Methodology

All our Courses are including Hands-on Practical Sessions using equipment, State-of-the-Art Simulators, Drawings, Case Studies, Videos and Exercises. The courses include the following training methodologies as a percentage of the total tuition hours:-

30% Lectures

20% Practical Workshops & Work Presentations 30% Hands-on Practical Exercises & Case Studies 20% Simulators (Hardware & Software) & Videos

In an unlikely event, the course instructor may modify the above training methodology before or during the course for technical reasons.

Course Fee

US\$ 5,500 per Delegate + **VAT**. This rate includes H-STK[®] (Haward Smart Training Kit), buffet lunch, coffee/tea on arrival, morning & afternoon of each day.

Accommodation

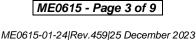
Accommodation is not included in the course fees. However, any accommodation required can be arranged at the time of booking.



















Course Certificate(s)

Internationally recognized certificates will be issued to all participants of the course who completed a minimum of 80% of the total tuition hours.

Certificate Accreditations

Certificates are accredited by the following international accreditation organizations:-

• The International Accreditors for Continuing Education and Training (IACET - USA)

Haward Technology is an Authorized Training Provider by the International Accreditors for Continuing Education and Training (IACET), 2201 Cooperative Way, Suite 600, Herndon, VA 20171, USA. In obtaining this authority, Haward Technology has demonstrated that it complies with the **ANSI/IACET 2018-1 Standard** which is widely recognized as the standard of good practice internationally. As a result of our Authorized Provider membership status, Haward Technology is authorized to offer IACET CEUs for its programs that qualify under the **ANSI/IACET 2018-1 Standard**.

Haward Technology's courses meet the professional certification and continuing education requirements for participants seeking **Continuing Education Units** (CEUs) in accordance with the rules & regulations of the International Accreditors for Continuing Education & Training (IACET). IACET is an international authority that evaluates programs according to strict, research-based criteria and guidelines. The CEU is an internationally accepted uniform unit of measurement in qualified courses of continuing education.

Haward Technology Middle East will award **3.0 CEUs** (Continuing Education Units) or **30 PDHs** (Professional Development Hours) for participants who completed the total tuition hours of this program. One CEU is equivalent to ten Professional Development Hours (PDHs) or ten contact hours of the participation in and completion of Haward Technology programs. A permanent record of a participant's involvement and awarding of CEU will be maintained by Haward Technology. Haward Technology will provide a copy of the participant's CEU and PDH Transcript of Records upon request.



British Accreditation Council (BAC)

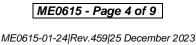
Haward Technology is accredited by the **British Accreditation Council** for **Independent Further and Higher Education** as an **International Centre**. BAC is the British accrediting body responsible for setting standards within independent further and higher education sector in the UK and overseas. As a BAC-accredited international centre, Haward Technology meets all of the international higher education criteria and standards set by BAC.



















Course Instructor(s)

This course will be conducted by the following instructor(s). However, we have the right to change the course instructor(s) prior to the course date and inform participants accordingly:



Mr. Karl Thanasis, PEng, MSc, MBA, BSc, is Senior Mechanical & Maintenance Engineer with over 45 years of extensive industrial experience. His wide expertise includes Piping & Pipeline, Maintenance, Repair, Shutdown, Turnaround & Outages, Maintenance & Reliability Management, Mechanical Maintenance Planning, Scheduling & Work Control, Advanced Techniques in Maintenance Management, Predictive & Preventive Maintenance, Maintenance & Operation Cost

Reduction Techniques, Reliability Centered Maintenance (RCM), Machinery Failure Analysis, Rotating Equipment Reliability Optimization & Continuous Improvement, Material Cataloguing, Mechanical & Rotating Equipment Troubleshooting & Maintenance, Root Cause Analysis & Reliability Improvement, Condition Monitoring, Root Cause Failure Analysis (RCFA), Steam Generation, Steam Turbines, Power Generator Plants, Gas Turbines, Combined Cycle Plants, Boilers, Process Fired Heaters, Air Preheaters, Induced Draft Fans, All Heaters Piping Work, Refractory Casting, Heater Fabrication, Thermal & Fired Heater Design, Heat Exchangers, Heat Transfer, Coolers, Power Plant Performance, Efficiency & Optimization, Storage Tank Design & Fabrication, Thermal Power Plant Management, Boiler & Steam System Management, Pump Operation & Maintenance, Chiller & Chiller Plant Design & Installation, Pressure Vessel, Safety Relief Valve Sizing & Selection, Valve Disassembling & Repair, Pressure Relief Devices (PSV), Hydraulic & Pneumatic Maintenance, Advanced Valve Technology, Pressure Vessel Design & Fabrication, Pumps, Turbo-Generator, Turbine Shaft Alignment, Lubrication, Mechanical Seals, Packing, Blowers, Bearing Installation, Couplings, Clutches and Gears. Further, he is also versed in Wastewater Treatment Technology, Networking System, Water Network Design, Industrial Water Treatment in Refineries & Petrochemical Plants, Piping System, Water Movement, Water Filtering, Mud Pumping, Sludge Treatment and Drying, Aerobic Process of Water Treatment that includes Aeration, Sedimentation and Chlorination Tanks. His strong background also includes Design and Sizing of all Waste Water Treatment Plant Associated Equipment such as Sludge Pumps, Filters, Metering Pumps, Aerators and Sludge Decanters.

Mr. Thanasis has acquired his thorough and practical experience as the Project Manager, Plant Manager, Area Manager - Equipment Construction, Construction Superintendent, Project Engineer and Design Engineer. His duties covered Plant Preliminary Design, Plant Operation, Write-up of Capital Proposal, Investment Approval, Bid Evaluation, Technical Contract Write-up, Construction and Subcontractor Follow up, Lab Analysis, Sludge Drying and Management of Sludge Odor and Removal. He has worked in various companies worldwide in the USA, Germany, England and Greece.

Mr. Thanasis is a Registered Professional Engineer in the USA and Greece and has a Master's and Bachelor's degree in Mechanical Engineering with Honours from the Purdue University and SIU in USA respectively as well as an MBA from the University of Phoenix in USA. Further, he is a Certified Internal Verifier/Trainer/Assessor by the Institute of Leadership & Management (ILM) a Certified Instructor/Trainer and has delivered numerous trainings, courses, seminars, workshops and conferences worldwide.



















Course Program

The following program is planned for this course. However, the course instructor(s) may modify this program before or during the course for technical reasons with no prior notice to participants. Nevertheless, the course objectives will always be met:

Day 1

Day I	
0730 - 0800	Registration & Coffee
0800 - 0815	Welcome & Introduction
0815 - 0830	PRE-TEST
0830 - 0930	Introduction
0830 - 0930	Overview of Rotating Equipment • Understanding How Equipment Works
0930 - 0945	Break
0945 - 1100	Pump Types and Terminology
0943 - 1100	Pump Basics • Pump Terminology • Nomenclature and Definitions
	Centrifugal Pumps Overview
1100 - 1215	Centrifugal Pump Theory • Operating Characteristics • Centrifugal •
	Pump Operation • Cavitation and NPSH
1215 – 1230	Break
	Centrifugal Pumps Overview (cont'd)
1230 - 1330	Minimum Continuous Safe Flow (MCSF) • Types of Centrifugal Pumps •
	Troubleshooting and Preventive Maintenance for Pumps
	Compressor Types and Terminology
1330 – 1420	Centrifugal ● Axial ● Reciprocating ● Helical Screw ● Ranges of
	Application and Limitations
1420 – 1430	Recap
	Using this Course Overview, the Instructor(s) will Brief Participants about the
	Topics that were Discussed Today and Advise Them of the Topics to be
	Discussed Tomorrow
1430	Lunch & End of Day One

Day 2

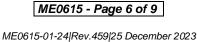
0730 - 0930	Centrifugal Compressors Overview
	Rotors • Balancing • Rotor Dynamics • Impellers • Casings •
	Troubleshooting and Preventive Maintenance for Compressors • Bearings •
	Seals: Labyrinths, Oil Seals & Self Acting Gas Seals • Couplings • Controls
0930 - 0945	Break
0945 – 1100	Equipment Failure Patterns
	Materials Selection • Types of Corrosion • Bath-Tub Curve • Actual
	Equipment Failure Patterns • Actions to Minimize Failure Effect
1100 – 1215	Basic Approaches to Machinery Troubleshooting
	Examples from Recent Failure Incidents Attributed to Design Defects •
	Processing and Manufacturing Deficiencies
1215 - 1230	Break
1230 - 1245	Case Studies



















	Troubleshooting Faults and Applying Corrective Action
1245 - 1400	Equipment Performance Monitoring • Vibration Analysis • Fast Fault
	Finding
1400 - 1415	Vibration Analysis DVD's
1415 - 1420	Case Studies
1420 – 1430	Recap
	Using this Course Overview, the Instructor(s) will Brief Participants about the
	Topics that were Discussed Today and Advise Them of the Topics to be
	Discussed Tomorrow
1430	Lunch & End of Day Two

Day 3

Day 3	
0730 - 0930	Troubleshooting Faults and Applying Corrective Action (cont'd)
	Acoustical Troubleshooting • Infra-red Inspection • Oil Analysis
0930 - 0945	Break
0945 – 1100	Introduction to Dry Gas Seals
	Principle of Operation • Materials of Construction • Manufacturing and
	Verification Testing
	Packing and Mechanical Seals
1100 – 1215	Compression Packing • Molded (Automatic) Packing • Basic Principles of
1100 - 1213	Mechanical Seals • Face Materials • Secondary Seal Materials • Single
	Mechanical Seals • Single Mechanical Seal • Flushing Plans
1215 – 1230	Break
1230 – 1300	Flowserve DVD
1300 - 1330	Case Studies
	Seal Support Systems
1220 1400	Dual Sealing Systems and Flushing Plans • API 682 Reference Guide • Gas
1330 – 1400	Barrier Seal Technology for Pumps • Support Systems for Dry Gas (Self
	Acting) Compressor Seals • Mechanical Seal Selection Strategies
1400 - 1420	Dry Gas Seal for Centrifugal Gas Compressors
1420 – 1430	Recap
	Using this Course Overview, the Instructor(s) will Brief Participants about the
	Topics that were Discussed Today and Advise Them of the Topics to be
	Discussed Tomorrow
1430	Lunch & End of Day Three

Day 4

- u, .	
	Mechanical Seal Failure Analysis and Troubleshooting
0730 - 0930	Failure Analysis • Mechanical Seal Troubleshooting • Determining Leakage
	Rates • Ascertaining Seal Stability
0930 - 0945	Break
	Mechanical Seal Maintenance and Repair
0945-1100	Bellows Seal Repair • Cartridge Seal Installation and Management • Seal
	Face Care
	Bearing Care and Maintenance
1100 – 1215	Basic Bearing Concepts • Bearing Classifications • Bearing Care and
	Maintenance • Lubrication Management Break



















1215 – 1230	Break
	Couplings and Alignment
1230 - 1400	Purpose of Couplings • Types of Couplings • Alignment Methods •
	Foundation and Grouting Guidelines
1400 – 1415	Flowserve DVD
1415 – 1420	Case Studies
1420 – 1430	Recap
	Using this Course Overview, the Instructor(s) will Brief Participants about the
	Topics that were Discussed Today and Advise Them of the Topics to be
	Discussed Tomorrow
1430	Lunch & End of Day Four

Day 5

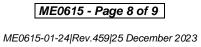
Day 5	
	Preventive Maintenance-Lubrication
0730 - 0915	Cost of Poor Lubrication • Fundamentals-Oil & Grease • Storage &
	Handling Methods
0915 - 0930	Flowserve DVD
0930 - 0945	Break
0945 - 1200	Preventive Maintenance-Lubrication (cont'd)
0945 - 1200	Comparative Viscosity • Classifications
1200 – 1215	Lubrication DVD
1215 – 1230	Break
1220 1245	Preventive Maintenance
1230 – 1345	General Philosophy • Equipment Sparing Factor and Maintenance Approach
1345 – 1400	Course Conclusion
	Using this Course Overview, the Instructor(s) will Brief Participants about the
	Course Topics that were Covered During the Course
1400 – 1415	POST-TEST
1415 – 1430	Presentation of Course Certificates
1430	Lunch & End of Course













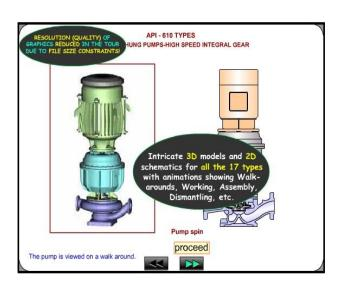




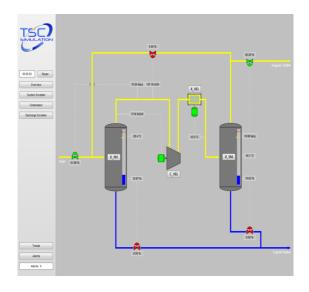


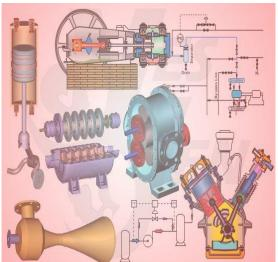
Simulator (Hands-on Practical Sessions)

Practical sessions will be organized during the course for delegates to practice the theory learnt. Delegates will be provided with an opportunity to carryout various exercises using the simulators "Centrifugal Pumps and Troubleshooting Guide 3.0", "SIM 3300 Centrifugal Compressor" and "CBT on Compressors".



Centrifugal Pumps and Troubleshooting Guide 3.0





SIM 3300 Centrifugal Compressor Simulator

CBT on Compressors

Course Coordinator

Kamel Ghanem, Tel: +971 2 30 91 71, Email: kamel@haward.org











